



# **Concept and Solutions**




## The design possibilities are endless.

Imagine a tiled space with virtually no grout lines. Imagine limitless possibilities for your sufaces and unparalleled flexibility for any kind of applications. Maximus is available in 9 mm thicknesses and a wide range of finishes and sizes. Heat resistance, recyclable, light weight, durable and easy to clean. Maximus is the best answer to the most challenging architectural and interior design needs.


#### 120x240 cm

47.24"x94.48"


#### **>|<** 9 mm

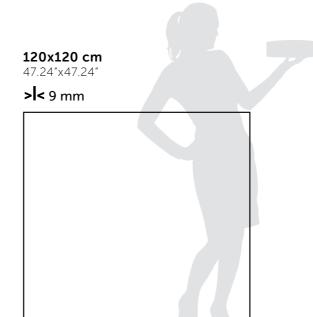


90x180 cm 35.43"x70.86" >l< 9 mm



80x160 cm 31.49"x62.99" **>|<** 9 mm





RAK CERAMICS | MAXIMUS 2021



All the continuous surfaces are designed for any type of application: floor and walls, cladding, furnishing, countertops and provide creative flexibility and high technical and aesthetic performances.

FURNITURE

FLOOR

ionizes the design and architecture world by re previously unimaginable.









## Wall

The best solution to create astonishing vertical surfaces like kitchen walls, bathroom and all the other walls. Maximus gives to all your rooms a great personality and allows you to freely express your style.



## Floor

Maximus has created a world where big is beautiful - with visually expanded spaces and fewer design interruptions. The application on the floor is the best way to appreciate its endless possibilities, exhibiting incredible aesthetic appeal and high resistance to stress.









## **Countertop Surfaces**

Countertop surfaces is the next generation of Maximus application: kitchen tops, vanity tops and stairs made from a single piece of porcelain, creating a stunning visual and seamless design.



## Facade

The technical performances of the gigantic sized Maximus slabs are the perfect solution for the external cladding of buildings. High resistance, light weight, easy to install and maintain, with a high aesthetic and energy value that enhance the building industry.

#### 120X240CM

ARABESCATO	48
ICE BERG	49
ONYX WHITE	50
BOTTICINO LARGE	51
BRECCIA AURORA	$5^{2}$
BLACK BEAUTY	55
BLACK EMPERADOR	56
BLACK GOLD	57
ELLE MARBLE BLACK	58
GRANA PORTORO	59
MARQUINA BLACK	60
WHITE PORTORO	64
BLUEDEL BELGIO BLUE BM	65
BLUEDEL BELGIO CLAY	66
ARMANI COPPER	68
ARMANI GOLD	69
EMPERADOR STONE	71
GREAT EMPERADOR	72
MARMI SILICA	73
DARK TRAVERTINO	78
FLURRY GREY	80
ROLEX GREY	81
SILK MARBLE GREY	82
SILVER RIVER	83
ZEBRA BROWN	85
GARFAGNANA BM	88
MILKY WAY	90
CONTINUOUS	96
FIORITO BEIGE	98
NEW MARFIL BEIGE	IOI
REGAL BEIGE	102
SURFACE XL	120
BASIC CONCRETE XL GREY	121
ICON METAL LIGHT GREY	128
IGNAZIO BROWN	128
UNI	140

## 120X120CM

48	ARABESCATO	48
49	ICE BERG	49
50	ONYX WHITE	50
51	BOTTICINO LARGE	51
$5^{2}$	BRECCIA AURORA	$5^{2}$
55	MOSAICO TERRAZO	53
56	TRAVERTINO LIGHT BG	54
57	BLACK BEAUTY	55
58	BLACK EMPERADOR	56
59	BLACK GOLD	57
60	ELLE MARBLE BLACK	58
64	GRANA PORTORO	59
65	MARQUINA BLACK	60
66	NOIR ST LAURENT	61
68	OPIUM BLACK	62
69	BLUEDEL BELGIO CLAY	66
71	SANTIAGO	67
72	EMPERADOR STONE	71
73	GREAT EMPERADOR	72
78	MARMI SILICA	73
80	POLISHED BROWN	75
81	TRAVERTINO BROWN	77
82	DARK TRAVERTINO	$7^8$
83	FLURRY GREY	80
85	ROLEX GREY	81
88	SILK MARBLE GREY	82
90	SILVER RIVER	83
96	CARARA GOLD	87
98	BRUSSA BEIGE	94
IOI	CLASSIC BEIGE	95
IO2	CONTINUOUS	96
120	FIORITO BEIGE	98
121	MARFIL BEIGE	99
128	MONTANA BEIGE	100
128	NEW MARFIL BEIGE	IOI
I40	REGAL BEIGE	102
	CARARA GREY	104

ICE GREY	106
NEW TRAVERTINO IVORY	110
SURFACE XL	120
BASIC CONCRETE XL GREY	121
MEGALITH	122
EURO ELEGANTE	123
ICON METAL LIGHT GREY	128
ARENARIA	136
LIPICA	137
SIGNUM	138

## 90X180 CM

BOTTICINO LARGE	51
BRECCIA AURORA	$5^2$
ROMANO CLASSICO	53
GRANA PORTORO	59
PORTORO NERO	63
MARMI SILICA	73
MAXIMO EMPERADOR	74
ARMANI BROWN	76
ROLEX GREY	81
SILVER RIVER	83
CALCATTA	86
SCREPOLATO NERO	91
BELITA BEIGE	93
CLASSIC BEIGE	95
CONTINUOUS	96
FIORITO BEIGE	98
NEW MARFIL BEIGE	101
ESPERANZA BROWN	103
CARARA GREY	104
LAWRANCE GREY	107
VALENTINO GREY	108
CREMA OXFORD	109
REAGAN CREMA	III
MEGALITH	122
ICON METAL LIGHT GREY	128

### 80X160 CM

BOTTICINO LARGE	51
TRAVERTINO LIGHT BG	54
BLACK EMPERADOR	56
ELLE MARBLE BLACK	58
NOIR ST LAURENT	61
OPIUM BLACK	62
ARMANI COPPER	68
DARK EMPERADOR	70
EMPERADOR STONE	71
MARMI SILICA	73
POLISHED BROWN	75
TRAVERTINO BROWN	77
DARK TRAVERTINO	78
FASHION GREY	79
ROLEX GREY	81
SILK MARBLE GREY	82
SILVER RIVER	83
BRECCIA BROWN	84
CARARA GOLD	87
GARFAGNANA	89
ANTIQUE BEIGE	92
BRUSSA BEIGE	94
CLASSIC BEIGE	95
DYNA	97
MARFIL BEIGE	99
MONTANA BEIGE	100
NEW MARFIL BEIGE	101
REGAL BEIGE	102
GRIGIO BRECCIATO	105
ICE GREY	106
NEW TRAVERTINO IVORY	110
REAGAN CREMA	III
SURFACE XL	120
EURO ELEGANTE	123
ARENARIA	136
LIPICA	137
SIGNUM	138
	-


## GLOSSY

ARABESCATO	48
ICE BERG	49
ONYX WHITE	50
BOTTICINO LARGE	51
BRECCIA AURORA	$5^2$
MOSAICO TERRAZO	53
ROMANO CLASSICO	53
TRAVERTINO LIGHT BG	54
BLACK BEAUTY	55
BLACK EMPERADOR	56
BLACK GOLD	57
ELLE MARBLE BLACK	58
GRANA PORTORO	59
MARQUINA BLACK	60
NOIR ST LAURENT	61
OPIUM BLACK	62
PORTORO NERO	63
WHITE PORTORO	64
BLUEDEL BELGIO BLUE BM	65
BLUEDEL BELGIO CLAY	66
SANTIAGO	67
ARMANI COPPER	68
ARMANI Gold	69
DARK EMPERADOR	70
EMPERADOR STONE	71
GREAT EMPERADOR	$7^2$
MARMI SILICA	73
MAXIMO EMPERADOR	74
POLISHED BROWN	75
ARMANI BROWN	76
TRAVERTINO BROWN	77
DARK TRAVERTINO	7 <sup>8</sup>


FASHION GREY	79
FLURRY GREY	80
ROLEX GREY	81
SILK MARBLE GREY	82
SILVER RIVER	83
BRECCIA BROWN	84
ZEBRA BROWN	85
POLISHED	
CALCATTA	86
CARARA GOLD	87
GARFAGNANA	88
MILKY WAY	90
SCREPOLATO NERO	91
ANTIQUE BEIGE	92
BELITA BEIGE	93
BRUSSA BEIGE	94
CLASSIC BEIGE	95
CONTINUOUS	96
DYNA	97
FIORITO BEIGE	98
MARFIL BEIGE	99
MONTANA BEIGE	ЮО
NEW MARFIL BEIGE	IOI
REGAL BEIGE	102
ESPERANZA BROWN	103
CARARA GREY	104
GRIGIO BRECCIATO	105
ICE GREY	106
LAWRANCE GREY	107
VALENTINO GREY	108
CREMA OXFORD	109
NEW TRAVERTINO IVORY	IIO
REAGAN CREMA	III







A wide and varied range of collections inspired by the elegance of marble to offer hundreds of solutions for residential areas, hospitality industry and business places. Revised classy marble and granite patterns displaying elegant veins which remodel walls, floors, countertops and furniture, creating sophisticated ambiances. Maximus marble collections are the epitome of luxury and sophistication. Also available in the trendy Open Book effect in a huge range of sizes, thicknesses and design solutions.





























#### ARABESCATO

## **120 X 240 cm** 47.24"x94.48" **>|<** 9 mm



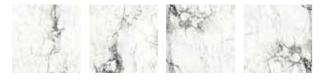
Vitrified tile High Glossy



arabescato marble variations 120x240



arabescato marble variations 120x120



Note: For each slab, there will be multiple random faces with different graphic designs of the same genre. For best results of fixing slabs of any size / formats, across any application, please refer to the Maximus Technical Manual in this catalogue. Design images of the product are for illustrative purposes only and may differ in colour and design from the actual product. RAK Ceramics reserves the right to change the colour and the design of any product at its own discretion, without any prior notice.

#### ICE BERG

SIZES

(cm / inches)

120x240 / 47.24 "x94.5"

120x120 / 47.24"x47.24"

THICKNESS

(mm)

9

9



**>|<** 9 mm

Vitrified tile High Glossy



Ice Berg

## ice berg variations 120x240







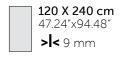


SIZES (cm / inches)	THICKNESS (mm)
120x240 / 47.24 "x94.5"	9
120x120 / 47.24"x47.24"	9





#### **ONYX WHITE**



120 X 120 cm 47.24"x47.24" **>|<** 9 mm





SIZES

(cm / inches)

120x240 / 47.24 "x94.5"

120x120 / 47.24"x47.24"

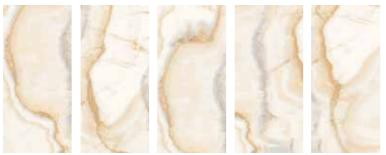
THICKNESS

(mm)

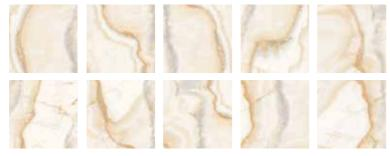
9

9

onyx white variations 120x240



onyx white variations 120x120



Note: For each slab, there will be multiple random faces with different graphic designs of the same genre. For best results of fixing slabs of any size / formats, across any application, please refer to the Maximus Technical Manual in this catalogue. Design images of the product are for illustrative purposes only and may differ in colour and design from the actual product. RAK Ceramics reserves the right to change the colour and the design of any product at its own discretion, without any prior notice.

#### BOTTICINO LARGE



Vitrified tile High Glossy



Botticino Large

## botticino large variations 120x240 | 90x180 | 80x160



botticino large variations 120x120





SIZES (cm / inches)	THICKNESS (mm)
120x240 / 47.24 "x94.5"	9
90x180 / 35.43"x70.86"	9
80x160 / 31.49"X63"	9
120x120 / 47.24"x47.24"	9





#### BRECCIA AURORA

Vitrified tile High Glossy

# 120 X 240 cm 47.24"x94.48" >I< 9 mm</td> 120 X 120 cm 47.24"x47.24" >I< 9 mm</td>

90x180 cm 35.43"x70.86" >< 9 mm



breccia aurora variations 120x240 | 90x180



breccia aurora variations 120x120



Note: For each slab, there will be multiple random faces with different graphic designs of the same genre. For best results of fixing slabs of any size / formats, across any application, please refer to the Maximus Technical Manual in this catalogue. Design images of the product are for illustrative purposes only and may differ in colour and design from the actual product. RAK Ceramics reserves the right to change the colour and the design of any product at its own discretion, without any prior notice.

### SIZES (cm / inches) THICKNESS (mm) 120x240 / 47.24 \*x94.5\* 9 90x180 / 35.43 \*x70.86\* 9 120x120 / 47.24 \*x47.24\* 9



MOSAICO TERRAZO



Vitrified tile High Glossy

Mosaico Terrazo

#### ROMANO CLASSICO

**90x180 cm** 35.43"x70.86" >< 9 mm



SIZES	THICKNESS
(cm / inches)	(mm)
120x120 / 47.24"x47.24"	9



SIZES	THICKNESS
(cm / inches)	(mm)
90x180 / 35.43"x70.86"	9

## TRAVERTINO LIGHT BEIGE Vitrified tile High Glossy



**>|<** 9 mm



Travertino Light Beige

travertino light beige variations 80x160



travertino light beige variations 120x120

Note: For each slab, there will be multiple random faces with different graphic designs of the same genre. For best results of fixing slabs of any size / formats, across any application, please refer to the Maximus Technical Manual in this catalogue. Design images of the product are for illustrative purposes only and may differ in colour and design from the actual product. RAK Ceramics reserves the right to change the colour and the design of any product at its own discretion, without any prior notice.

#### SIZES (cm / inches) THICKNESS (mm) 120x120 / 47.24"x47.24" 9 80x160 / 31.49"x63" 9





47.24"x47.24"

**><** 9 mm

BLACK BEAUTY

Vitrified tile High Glossy



Black Beauty

#### black beauty variations 120x240



black beauty variations 120x120






SIZES (cm / inches)	THICKNESS (mm)
120x240 / 47.24 "x94.5"	9
120x120 / 47.24"x47.24"	9







#### BLACK EMPERADOR







SIZES

(cm / inches)

120x240 / 47.24 "x94.5"

120x120 / 47.24"x47.24"

80x160 / 31.49"x63"

THICKNESS


(mm)

9


9

9

black emperador variations 80x160



black emperador variations 120x120



Note: For each slab, there will be multiple random faces with different graphic designs of the same genre. For best results of fixing slabs of any size / formats, across any application, please refer to the Maximus Technical Manual in this catalogue. Design images of the product are for illustrative purposes only and may differ in colour and design from the actual product. RAK Ceramics reserves the right to change the colour and the design of any product at its own discretion, without any prior notice.

#### BLACK GOLD



**>|<** 9 mm

Vitrified tile High Glossy



Black Gold

#### black gold variations 120x240



black gold variations 120x120







SIZES (cm / inches)	THICKNESS (mm)
120x240 / 47.24 "x94.5"	9
120x120 / 47.24"x47.24"	9







#### ELLE MARBLE BLACK

 120 X 240 cm

 47.24\*x94.48"

 >< 9 mm</td>

 120 X 120 cm

 47.24\*x47.24"

 >< 9 mm</td>

 80x160 cm

 31.49\*x63"

 >< 9 mm</td>





SIZES

(cm / inches)

120x240 / 47.24 "x94.5"

120x120 / 47.24"x47.24"

80x160 / 31.49"x63"

THICKNESS

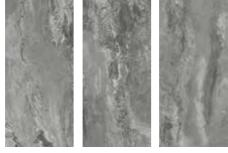
(mm)

9


9

9

elle marble black variations 120x240 | 80x160




elle marble black variations 120x120



Note: For each slab, there will be multiple random faces with different graphic designs of the same genre. For best results of fixing slabs of any size / formats, across any application, please refer to the Maximus Technical Manual in this catalogue. Design images of the product are for illustrative purposes only and may differ in colour and design from the actual product. RAK Ceramics reserves the right to change the colour and the design of any product at its own discretion, without any prior notice.

#### **GRANA PORTORO**



**>|<** 9 mm





Grana Portoro

#### grana portoro variations 120x240 | 90x180




grana portoro variations 120x120





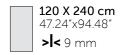


SIZES (cm / inches)	THICKNESS (mm)
120x240 / 47.24 "x94.5"	9
120x120 / 47.24"x47.24"	9
90x180 / 35.43"x70.86"	9





#### MARQUINA BLACK



**120 X 120 cm** 47.24"x47.24" **>|<** 9 mm



SIZES

(cm / inches)

120x240 / 47.24 "x94.5"

120x120 / 47.24"x47.24"

THICKNESS

(mm)

9


9

Vitrified tile High Glossy

marquina black variations 120x240




marquina black variations 120x120



Note: For each slab, there will be multiple random faces with different graphic designs of the same genre. For best results of fixing slabs of any size / formats, across any application, please refer to the Maximus Technical Manual in this catalogue. Design images of the product are for illustrative purposes only and may differ in colour and design from the actual product. RAK Ceramics reserves the right to change the colour and the design of any product at its own discretion, without any prior notice.

#### NOIR ST LAURENT



**>|<** 9 mm

Vitrified tile High Glossy



Noir St Laurent

noir st laurent variations 80x160



noir st laurent variations 120x120





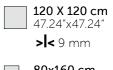


SIZES (cm / inches)	THICKNESS (mm)
120x240 / 47.24 "x94.5"	9
80x160 / 31.49"x63"	9





#### **OPIUM BLACK**



**80x160 cm** 31.49"x63" **>**<9 mm






Opium Black

opium black variations 80x160



opium black variations 120x120



Note: For each slab, there will be multiple random faces with different graphic designs of the same genre. For best results of fixing slabs of any size / formats, across any application, please refer to the Maximus Technical Manual in this catalogue. Design images of the product are for illustrative purposes only and may differ in colour and design from the actual product. RAK Ceramics reserves the right to change the colour and the design of any product at its own discretion, without any prior notice.

#### PORTORO NERO



SIZES

(cm / inches)

120x240 / 47.24 "x94.5"

80x160 / 31.49"x63"

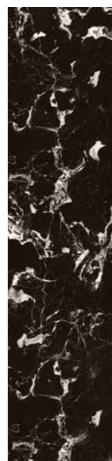
THICKNESS

(mm)

9


9





Portoro Nero


portoro nero variations 90x180







SIZES	THICKNESS
(cm / inches)	(mm)
90x180 / 35.43"x70.86"	9



#### WHITE PORTORO

**120 X 240 cm** 47.24"x94.48" **> <** 9 mm Vitrified tile High Glossy



White Portoro

white portoro variations 120x240 cm

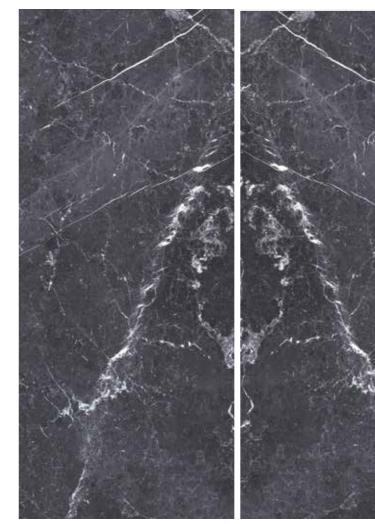


 
 SIZES (cm / inches)
 THICKNESS (mm)

 120x240 / 47.24 "x94.5"
 9

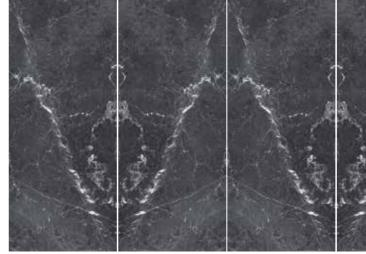
#### BLUEDEL BELGIO BLUE BM

Vitrified tile High Glossy

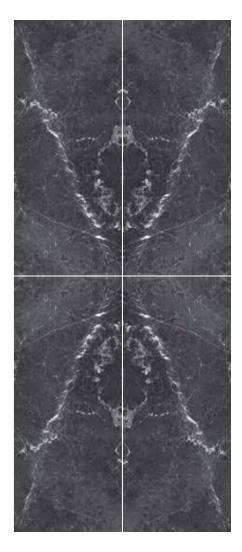


(open book effect (face A blue

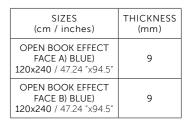
(open book effect (face B blue














#### BLUEDEL BELGIO CLAY


**120 X 240 cm** 47.24"x94.48" **> <** 9 mm

**120 X 120 cm** 47.24"x47.24" **><** 9 mm




Vitrified tile High Glossy

bluedel belgio clay variations 120x240



## bluedel belgio clay variations 120x120



Note: For each slab, there will be multiple random faces with different graphic designs of the same genre. For best results of fixing slabs of any size / formats, across any application, please refer to the Maximus Technical Manual in this catalogue. Design images of the product are for illustrative purposes only and may differ in colour and design from the actual product. RAK Ceramics reserves the right to change the colour and the design of any product at its own discretion, without any prior notice.

#### SANTIAGO

SIZES

(cm / inches)

120x240 / 47.24 "x94.5"

120x120 / 47.24"x47.24"

THICKNESS

(mm)

9

9







Santiago



SIZES	THICKNESS
(cm / inches)	(mm)
90x180 / 35.43"x70.86"	9

#### ARMANI COPPER



Vitrified tile High Glossy



Armani Copper

armani copper variations 80x160



armani copper variations 120x120



Note: For each slab, there will be multiple random faces with different graphic designs of the same genre. For best results of fixing slabs of any size / formats, across any application, please refer to the Maximus Technical Manual in this catalogue. Design images of the product are for illustrative purposes only and may differ in colour and design from the actual product. RAK Ceramics reserves the right to change the colour and the design of any product at its own discretion, without any prior notice.

#### THICKNESS (cm / inches) (mm)

9

9

SIZES

120x240 / 47.24 "x94.5"

80x160 / 31.49"x63"





ARMANI GOLD



Vitrified tile High Glossy



Armani Gold

## armani Gold variations 120x240 | 90x180



armani Gold variations 120x120





SIZES (cm / inches)	THICKNESS (mm)
120x240 / 47.24 "x94.5"	9
120x120 / 47.24"x47.24"	9
90x180 / 35.43"x70.86"	9





#### DARK EMPERADOR

**80x160 cm** 31.49"x63" **>|<** 9 mm





SIZES

(cm / inches)

80x160 / 31.49"x63"

THICKNESS

(mm)

9

dark emperador variations 80x160



Note: For each slab, there will be multiple random faces with different graphic designs of the same genre. For best results of fixing slabs of any size / formats, across any application, please refer to the Maximus Technical Manual in this catalogue. Design images of the product are for illustrative purposes only and may differ in colour and design from the actual product. RAK Ceramics reserves the right to change the colour and the design of any product at its own discretion, without any prior notice.

#### EMPERADOR STONE



120 X 240 cm



Vitrified tile High Glossy

Emperador Stone

## emperador stone variations 120x240 | 80x160



emperador stone variations 120x120





in this catalogue. Design images of the product are for illustrative purposes only and may differ in colour and design from the actual product. RAK Ceramics reserves the right to change the colour and the design of any product at its own discretion, without any prior notice.



SIZES (cm / inches)	THICKNESS (mm)
120x240 / 47.24 "x94.5"	9
120x120 / 47.24"x47.24"	9
80x160 / 31.49"x63"	9







Note: For each slab, there will be multiple random faces with different graphic designs of the same genre. For best results of fixing slabs of any size / formats, across any application, please refer to the Maximus Technical Manual

### **GREAT EMPERADOR**



120 X 120 cm 47.24"x47.24" **>|<** 9 mm



Vitrified tile

High Glossy

great emperador variations 120x240



great emperador variations 120x120



Note: For each slab, there will be multiple random faces with different graphic designs of the same genre. For best results of fixing slabs of any size / formats, across any application, please refer to the Maximus Technical Manual in this catalogue. Design images of the product are for illustrative purposes only and may differ in colour and design from the actual product. RAK Ceramics reserves the right to change the colour and the design of any product at its own discretion, without any prior notice.

### SIZES THICKNESS (cm / inches) (mm) 120x240 / 47.24 "x94.5" 9 120x120 / 47.24"x47.24" 9



MARMI SILICA

120 X 120 cm 47.24"x47.24" **>|<** 9 mm





Vitrified tile High Glossy



Marmi Silica

## marmi silica variations 120x240 | 80x160 | 90x180



marmi silica variations 120x120





SIZES (cm / inches)	THICKNESS (mm)
120x240 / 47.24 "x94.5"	9
120x120 / 47.24"x47.24"	9
80x160 / 31.49"x63"	9
90x180 / 35.43"x70.86"	9





### MAXIMO EMPERADOR

**90x180 cm** 35.43″x70.86″ **><** 9 mm





Maximo Emperador

maximo emperador variations 90x180



SIZES	THICKNESS
(cm / inches)	(mm)
90x180 / 35.43"x70.86"	9

### POLISHED BROWN





Vitrified tile High Glossy



Polished Brown

## polished brown variations 80x160



polished brown variations 120x120





Note: For each slab, there will be multiple random faces with different graphic designs of the same genre. For best results of fixing slabs of any size / formats, across any application, please refer to the Maximus Technical Manual in this catalogue. Design images of the product are for illustrative purposes only and may differ in colour and design from the actual product. RAK Ceramics reserves the right to change the colour and the design of any product at its own discretion, without any prior notice.



SIZES (cm / inches)	THICKNESS (mm)
120x120 / 47.24"x47.24"	9
80x160 / 31.49"x63"	9







### ARMANI BROWN

**120 X 120 cm** 47.24"x47.24" **>|<** 9 mm





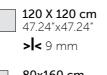
Armani Brown

armani brown variations 120x120



SIZES THICKNESS (cm / inches) (mm) 120x120 / 47.24"x47.24" 9

### TRAVERTINO BROWN



**80x160 cm** 31.49"x63" **>|<** 9 mm

Vitrified tile High Glossy

Travertino Brown

travertino brown variations 80x160



travertino brown variations 120x120



Note: For each slab, there will be multiple random faces with different graphic designs of the same genre. For best results of fixing slabs of any size / formats, across any application, please refer to the Maximus Technical Manual in this catalogue. Design images of the product are for illustrative purposes only and may differ in colour and design from the actual product. RAK Ceramics reserves the right to change the colour and the design of any product at its own discretion, without any prior notice.



SIZES (cm / inches)	THICKNESS (mm)
120x120 / 47.24"x47.24"	9
80x160 / 31.49"x63"	9







### DARK TRAVERTINO

 120 X 240 cm

 47.24\*x94.48"

 >< 9 mm</td>

 120 X 120 cm

 47.24\*x47.24"

 >

 >

 9 mm

 80x160 cm

 31.49\*x63"

 >

 9 mm





SIZES

(cm / inches)

120x240 / 47.24 "x94.5"

120x120 / 47.24"x47.24"

80x160 / 31.49"x63"

THICKNESS

(mm)

9

9

9

Dark Travertino

dark travertino variations 120x240 | 80x160



dark travertino variations 120x120

Note: For each slab, there will be multiple random faces with different graphic designs of the same genre. For best results of fixing slabs of any size / formats, across any application, please refer to the Maximus Technical Manual in this catalogue. Design images of the product are for illustrative purposes only and may differ in colour and design from the actual product. RAK Ceramics reserves the right to change the colour and the design of any product at its own discretion, without any prior notice.

### FASHION GREY







Fashion Grey

Fashion Grey variations 80x160

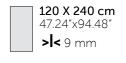




SIZES	THICKNESS
(cm / inches)	(mm)
80x160 / 31.49"x63"	9



### FLURRY GREY



**120 X 120 cm** 47.24"x47.24" **>|<** 9 mm



SIZES

(cm / inches)

120x240 / 47.24 "x94.5"

120x120 / 47.24"x47.24"

THICKNESS

(mm)

9


9

flurry grey variations 120x240 | 120x120

Vitrified tile High Glossy



flurry grey variations 120x120



Note: For each slab, there will be multiple random faces with different graphic designs of the same genre. For best results of fixing slabs of any size / formats, across any application, please refer to the Maximus Technical Manual in this catalogue. Design images of the product are for illustrative purposes only and may differ in colour and design from the actual product. RAK Ceramics reserves the right to change the colour and the design of any product at its own discretion, without any prior notice.

### ROLEX GREY







Rolex Grey

## rolex grey variations 120x240 | 120x240 | 80x160 | 90x180



rolex grey variations 120x120






SIZES (cm / inches)	THICKNESS (mm)
120x240 / 47.24 "x94.5"	9
120x120 / 47.24"x47.24"	9
80x160 / 31.49"x63"	9
90x180 / 35.43"x70.86"	9





### SILK MARBLE GREY







SIZES

(cm / inches)

120x240 / 47.24 "x94.5"

120x120 / 47.24"x47.24"

80x160 / 31.49"x63"

THICKNESS

(mm)

9

9

9

silk marble grey variations 120x240 | 120x120 | 80x160



silk marble grey variations 120x120

Note: For each slab , there will be multiple random faces with different graphic designs of the same genre. For best results of fixing slabs of any size / formats, across any application , please refer to the Maximus Technical Manual in this catalogue. Design images of the product are for illustrative purposes only and may differ in colour and design from the actual product. RAK Ceramics reserves the right to change the colour and the design of any product at its own discretion, without any prior notice.

### SILVER RIVER







Silver River

## silver river variations 120x240 | 120x120 | 80x160 | 90x180



silver river variations 120x120







SIZES (cm / inches)	THICKNESS (mm)
120x240 / 47.24 "x94.5"	9
120x120 / 47.24"x47.24"	9
80x160 / 31.49"x63"	9
90x180 / 35.43"x70.86"	9







### **BRECCIA BROWN**

**80x160 cm** 31.49"x63" >< 9 mm





 
 SIZES (cm / inches)
 THICKNESS (mm)

 80x160 / 31.49"x63"
 9

### ZEBRA BROWN



Vitrified tile High Glossy



Zebra Brown

### breccia brown variations 80x160

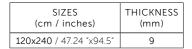


zebra brown variations 120x240



Note: For each slab, there will be multiple random faces with different graphic designs of the same genre. For best results of fixing slabs of any size / formats, across any application, please refer to the Maximus Technical Manual in this catalogue. Design images of the product are for illustrative purposes only and may differ in colour and design from the actual product. RAK Ceramics reserves the right to change the colour and the design of any product at its own discretion, without any prior notice.

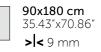






### CALCATTA

### Vitrified tile Polished





calcatta variations 90x180

SIZES (cm / inches)	THICKNESS (mm)
90x180 / 35.43"x70.86"	9

### CARARA GOLD



**80x160 cm** 31.49"x63" **>|<** 9 mm



Vitrified tile Polished

Carara Gold

### carara gold variations 80x160




carara gold variations 120x120



Note: For each slab, there will be multiple random faces with different graphic designs of the same genre. For best results of fixing slabs of any size / formats, across any application, please refer to the Maximus Technical Manual in this catalogue. Design images of the product are for illustrative purposes only and may differ in colour and design from the actual product. RAK Ceramics reserves the right to change the colour and the design of any product in this catalogue. Design images of the or other dation of any prior notice.

### RAK CERAMICS | MAXIMUS 2021

86



SIZES (cm / inches)	THICKNESS (mm)
120x120 / 47.24"x47.24"	9
80x160 / 31.49"x63"	9





### GARFAGNANA BM

Vitrified tile Polished







Garfagnana


garfagnana variations 80x160



Note: For each slab, there will be multiple random faces with different graphic designs of the same genre. For best results of fixing slabs of any size / formats, across any application, please refer to the Maximus Technical Manual in this catalogue. Design images of the product are for illustrative purposes only and may differ in colour and design from the actual product. RAK Ceramics reserves the right to change the colour and the design of any product at its own discretion, without any prior notice.







**120 X 240 cm** 47.24"x94.48" **>|<** 9 mm

THICKNESS (mm)

9

9



SIZES	THICKNESS
(cm / inches)	(mm)
80x160 / 31.49"x63"	9



### MILKY WAY



### Vitrified tile Polished

Milky Way

milky way variations 120x240

	SIZES (cm / inches)	
	120x240 / 47.24 "x94.5"	

THICKNESS (mm)

9

### SCREPOLATO NERO







Screpolato Nero

### screpolato nero variations 90x180



Note: For each slab, there will be multiple random faces with different graphic designs of the same genre. For best results of fixing slabs of any size / formats, across any application, please refer to the Maximus Technical Manual in this catalogue. Design images of the product are for illustrative purposes only and may differ in colour and design from the actual product. RAK Ceramics reserves the right to change the colour and the design of any product at its own discretion, without any prior notice.

Note: For each slab, there will be multiple random faces with different graphic designs of the same genre. For best results of fixing slabs of any size / formats, across any application, please refer to the Maximus Technical Manual in this catalogue. Design images of the product are for illustrative purposes only and may differ in colour and design from the actual product. RAK Ceramics reserves the right to change the colour and the design of any product at its own discretion, without any prior notice.



SIZES	THICKNESS
(cm / inches)	(mm)
90x180 / 35.43"x70.86"	9



### ANTIQUE BEIGE



Vitrified tile Polished



SIZES	THICKNESS
(cm / inches)	(mm)
80x160 / 31.49"x63"	9

### BELITA BEIGE








Belita Beige

### BELITA BEIGE variations 90x180



Antique Beige variations 80x160

Antique Beige



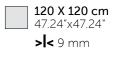
Note: For each slab, there will be multiple random faces with different graphic designs of the same genre. For best results of fixing slabs of any size / formats, across any application, please refer to the Maximus Technical Manual in this catalogue. Design images of the product are for illustrative purposes only and may differ in colour and design from the actual product. RAK Ceramics reserves the right to change the colour and the design of any product at its own discretion, without any prior notice.



SIZES	THICKNESS
(cm / inches)	(mm)
90x180 / 35.43"x70.86"	9



### BRUSSA BEIGE



80x160 cm 31.49"x63" >< 9 mm





Brussa Beige

brussa beige variations 80x160




brussa beige variations 120x120



Note: For each slab, there will be multiple random faces with different graphic designs of the same genre. For best results of fixing slabs of any size / formats, across any application, please refer to the Maximus Technical Manual
in this catalogue. Design images of the product are for illustrative purposes only and may differ in colour and design from the actual product. RAK Ceramics reserves the right to change the colour and the design of any product
at its own discretion, without any prior notice.

### CLASSIC BEIGE



SIZES

(cm / inches)

120x120 / 47.24"x47.24"

80x160 / 31.49"x63"

THICKNESS

(mm)

9

9

Vitrified tile Polished



Classic Beige

### classic beige variations 80x160 | 90x180



classic beige variations 120x120






SIZES (cm / inches)	THICKNESS (mm)
120x120 / 47.24"x47.24"	9
80x160 / 31.49"x63"	9
90x180 / 35.43"x70.86"	9







### CONTINUOUS



35.43"x70.86"

Vitrified tile Polished



Continuous

continuous variations 120x240 | 90x180



continuous variations 120x120



Note: For each slab, there will be multiple random faces with different graphic designs of the same genre. For best results of fixing slabs of any size / formats, across any application, please refer to the Maximus Technical Manual in this catalogue. Design images of the product are for illustrative purposes only and may differ in colour and design from the actual product. RAK Ceramics reserves the right to change the colour and the design of any product at its own discretion, without any prior notice.

### DYNA

SIZES

(cm / inches)

120x240 / 47.24 "x94.5"

120x120 / 47.24"x47.24"

90x180 / 35.43"x70.86"

THICKNESS

(mm)

9

9

9







Dyna

### dyna variations 80x160





SIZES	THICKNESS
(cm / inches)	(mm)
80x160 / 31.49"x63"	9



### FIORITO BEIGE



90x180 cm 35.43"x70.86" >< 9 mm





SIZES (cm / inches)	THICKNESS (mm)
120x240 / 47.24 "x94.5"	9
120x120 / 47.24"x47.24"	9
90x180 / 35.43"x70.86"	9

### MARFIL BEIGE



**><** 9 mm





Marfil Beige

Fiorito Beige

fiorito beige variations 120x240 | 90x180



### fiorito beige variations 120x120

Note: For each slab, there will be multiple random faces with different graphic designs of the same genre. For best results of fixing slabs of any size / formats, across any application, please refer to the Maximus Technical Manual in this catalogue. Design images of the product are for illustrative purposes only and may differ in colour and design from the actual product. RAK Ceramics reserves the right to change the colour and the design of any product at its own discretion, without any prior notice.

marfil beige variations 80x160



marfil beige variations 120x120





SIZES (cm / inches)	THICKNESS (mm)
120x120 / 47.24"x47.24"	9
80x160 / 31.49"x63"	9



## MONTANA BEIGE



80x160 cm 31.49"x63" **>|<** 9 mm






(cm / inches)	(mm)
120x120 / 47.24"x47.24"	9
80x160 / 31.49"x63"	9

THICKNESS

SIZES



NEW MARFIL BEIGE

Vitrified tile Polished




New Marfil Beige

## montana beige variations 80x160

Montana Beige



### montana beige variations 120x120



Note: For each slab , there will be multiple random faces with different graphic designs of the same genre. For best results of fixing slabs of any size / formats, across any application , please refer to the Maximus Technical Manual in this catalogue. Design images of the product are for illustrative purposes only and may differ in colour and design from the actual product. RAK Ceramics reserves the right to change the colour and the design of any product at its own discretion, without any prior notice.



new marfil beige variations 120x120





SIZES (cm / inches)	THICKNESS (mm)
120x240 / 47.24 "x94.5"	9
120x120 / 47.24"x47.24"	9
80x160 / 31.49"x63"	9
90x180 / 35.43"x70.86"	9





### **REGAL BEIGE**

 120 X 240 cm

 47.24"x94.48"

 >I< 9 mm</td>

 120 X 120 cm

 47.24"x47.24"

 >I< 9 mm</td>

 80x160 cm

 31.49"x63"

 >I< 9 mm</td>





SIZES (cm / inches)	THICKNESS (mm)
120x240 / 47.24 "x94.5"	9
120x120 / 47.24"x47.24"	9
80x160 / 31.49"x63"	9

### ESPERANZA BROWN







Esperanza Brown

### regal beige variations 120x240 | 80x160

Regal Beige



### regal beige variations 120x120

Note: For each slab, there will be multiple random faces with different graphic designs of the same genre. For best results of fixing slabs of any size / formats, across any application, please refer to the Maximus Technical Manual in this catalogue. Design images of the product are for illustrative purposes only and may differ in colour and design from the actual product. RAK Ceramics reserves the right to change the colour and the design of any product at its own discretion, without any prior notice.

Note: For each slab, there will be multiple random faces with different graphic designs of the same genre. For best results of fixing slabs of any size / formats, across any application, please refer to the Maximus Technical Manual in this catalogue. Design images of the product are for illustrative purposes only and may differ in colour and design from the actual product. RAK Ceramics reserves the right to change the colour and the design of any product at its own discretion, without any prior notice.




SIZES	THICKNESS
(cm / inches)	(mm)
90x180 / 35.43"x70.86"	9

### esperanza brown variations 90x180

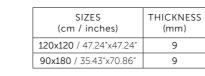


# CARARA GREY



90x180 cm 35.43"x70.86" ></br>





### GRIGIO BRECCIATO







Grigio Brecciato



carara grey variations 90x180



carara grey variations 120x120



Note: For each slab, there will be multiple random faces with different graphic designs of the same genre. For best results of fixing slabs of any size / formats, across any application, please refer to the Maximus Technical Manual in this catalogue. Design images of the product are for illustrative purposes only and may differ in colour and design from the actual product. RAK Ceramics reserves the right to change the colour and the design of any product at its own discretion, without any prior notice.



SIZES	THICKNESS
(cm / inches)	(mm)
80x160 / 31.49"x63"	9





### ICE GREY

**120 X 120 cm** 47.24"x47.24" **>|<** 9 mm

80x160 cm 31.49"x63" >< 9 mm



Ice Grey

Vitrified tile Polished

> SIZES (cm / inches)
>  THICKNESS (mm)
>
>
>  120x120 / 47.24\*x47.24\*
>  9
>
>
>  80x160 / 31.49\*x63\*
>  9

### LAWRANCE GREY




Vitrified tile Polished




Lawrance Grey

lawrance grey variations 90x180

ice grey variations 80x160



ice grey variations 120x120



Note: For each slab, there will be multiple random faces with different graphic designs of the same genre. For best results of fixing slabs of any size / formats, across any application, please refer to the Maximus Technical Manual in this catalogue. Design images of the product are for illustrative purposes only and may differ in colour and design from the actual product. RAK Ceramics reserves the right to change the colour and the design of any product at its own discretion, without any prior notice.



SIZES	THICKNESS
(cm / inches)	(mm)
90x180 / 35.43"x70.86"	9



### VALENTINO GREY




Vitrified tile Polished



Valentino Grey

valentino grey variations 90x180



 
 SIZES (cm / inches)
 THICKNESS (mm)

 90x180 / 35.43"x70.86"
 9

### CREMA OXFORD



Vitrified tile Polished



Crema Oxford

Note: For each slab, there will be multiple random faces with different graphic designs of the same genre. For best results of fixing slabs of any size / formats, across any application, please refer to the Maximus Technical Manual in this catalogue. Design images of the product are for illustrative purposes only and may differ in colour and design from the actual product. RAK Ceramics reserves the right to change the colour and the design of any product at its own discretion, without any prior notice.



SIZES	THICKNESS
(cm / inches)	(mm)
90x180 / 35.43"x70.86"	9

## NEW TRAVERTINO IVORY Vitrified tile Polished







SIZES

(cm / inches)

120x240 / 47.24 "x94.5"

120x120 / 47.24"x47.24"

80x160 / 31.49"x63"

THICKNESS

(mm)

9

9

9

New Travertino Ivory

new travertino ivory variations 120x240 | 80x160



## new travertino ivory variations 120x120

Note: For each slab, there will be multiple random faces with different graphic designs of the same genre. For best results of fixing slabs of any size / formats, across any application, please refer to the Maximus Technical Manual in this catalogue. Design images of the product are for illustrative purposes only and may differ in colour and design from the actual product. RAK Ceramics reserves the right to change the colour and the design of any product at its own discretion, without any prior notice.

### **REAGAN CREMA**



**>|<** 9 mm

Vitrified tile Polished



Reagan Crema

## regan crema variations 80x160 | 90x180





SIZES (cm / inches)	THICKNESS (mm)
80x160 / 31.49"x63"	9
90x180 / 35.43"x70.86"	9



SURFACE XL 120

BASIC CONCRETE XL GREY 121

MEGALITH 122

EURO ELEGANTE 123




# CONCRETE

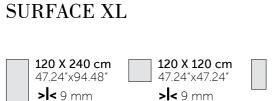
Maximus' concrete collections make a powerful statement with their sheer simplicity. No fuss, no frills, just pure perfection. Packed full of contemporary style, the concrete effect big slabs are the ideal choice for creating a minimalist look and feel. Applied on furniture or indoor and outdoor cladding, the Maximus solutions are strikingly bold and beautiful, inspired by the simplicity and strength of industrial concrete.







### CONCRETE




**>|<** 9 mm

Vitrified tile



Cool Grey





Off White

Note: For each slab, there will be multiple random faces with different graphic designs of the same genre. For best results of fixing slabs of any size / formats, across any application, please refer to the Maximus Technical Manual in this catalogue. Design images of the product are for illustrative purposes only and may differ in colour and design from the actual product. RAK Ceramics reserves the right to change the colour and the design of any product at its own discretion, without any prior notice.

### Vitrified tile Hard Matt



SURFACE XL

80x160 cm 31.49"x63" **>|<** 9 mm



120 X 120 cm

47.24"x47.24"

**>|<** 9 mm

Sand

SIZES

(cm / inches)

120x240 / 47.24 "x94.5"

120x120 / 47.24"x47.24"

80x160 / 31.49"x63"

SIZES

(cm / inches)

120x240 / 47.24 "x94.5"

120x120 / 47.24"x47.24"

80x160 / 31.49"x63"

SIZES (cm / inches)

120x240 / 47.24 "x94.5"

120x120 / 47.24"x47.24"

80x160 / 31.49"x63"

THICKNESS

(mm)

9

9

9

THICKNESS

(mm)

9

9

9

THICKNESS

(mm)

9

9

9

### BASIC CONCRETE XL GREY

SATIN MATT



120 X 120 cm 47.24"x47.24" **>|<** 9 mm



Basic Concrete XI Grey

Note: For each slab, there will be multiple random faces with different graphic designs of the same genre. For best results of fixing slabs of any size / formats, across any application, please refer to the Maximus Technical Manual in this catalogue. Design images of the product are for illustrative purposes only and may differ in colour and design from the actual product. RAK Ceramics reserves the right to change the colour and the design of any product at its own discretion, without any prior notice.

SIZES (cm / inches)	THICKNESS (mm)
120x240 / 47.24 "x94.5"	9
120x120 / 47.24"x47.24"	9
80x160 / 31.49"x63"	9

Vitrified tile

SIZES (cm / inches)	THICKNESS (mm)
120x240 / 47.24 "x94.5"	9
120x120 / 47.24"x47.24"	9

### CONCRETE

### MEGALITH



**90x180 cm** 35.43"x70.86"

**>|<** 9 mm

Vitrified tile

SIZES

(cm / inches)

120x120 / 47.24"x47.24"

90x180 / 35.43"x70.86"

SIZES

(cm / inches)

120x120 / 47.24"x47.24"

90x180 / 35.43"x70.86"

SIZES (cm / inches)

120x120 / 47.24"x47.24"

90x180 / 35.43"x70.86"

THICKNESS

(mm)

9

9

THICKNESS

(mm)

9

9

THICKNESS (mm)

9

9

Satin Matt

Ecru



Gris



Мосса

Note: For each slab , there will be multiple random faces with different graphic designs of the same genre. For best results of fixing slabs of any size / formats, across any application , please refer to the Maximus Technical Manual in this catalogue. Design images of the product are for illustrative purposes only and may differ in colour and design from the actual product. RAK Ceramics reserves the right to change the colour and the design of any product at its own discretion, without any prior notice.

### EURO ELEGANTE

**120 X 120 cm** 47.24"x47.24" **><** 9 mm

**80x160 cm** 31.49"x63" **>|<** 9 mm

Vitrified tile

Matt





Bianco


SIZES (cm / inches)	THICKNESS (mm)
120x120 / 47.24"x47.24"	9
80x160 / 31.49"x63"	9

SIZES (cm / inches)	THICKNESS (mm)
120x120 / 47.24"x47.24"	9
80x160 / 31.49"x63"	9

ICON METAL LIGHT GREY 128

IGNAZIO BROWN 128





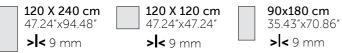
Maximus celebrates the dramatic effects and contrasting colours created during the ageing process of raw metal. With a bold and arresting appearance, the Metal collection is perfect for urban and industrial settings and is suitable for indoor and outdoor applications.

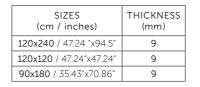
# METAL

METAL

# ICON METAL LIGHT GREY







SIZES (cm / inches)

120x240 / 47.24 "x94.5"

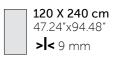
THICKNESS (mm)

9



## IGNAZIO BROWN

Vitrified tile SATIN MATT





Ignazio Brown



ARENARIA 136

LIPICA 137

SIGNUM 138





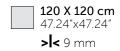
# STONE

Maximus reinterprets the ancestral charm of stone and transforms it in one of the most favorite material in contemporary architecture. Solid, durable and extremely versatile. Maximus stones can be applied both indoors and out, and are designed to interpret both more minimalist tastes as well as the more refined and stylish ones.



### STONE

### ARENARIA



**80x160 cm** 31.49"x63"

**>|<** 9 mm



Beige



Grey

### Vitrified tile Satin Matt

an Macc

 
 SIZES (cm / inches)
 THICKNESS (mm)

 120x120 / 47.24\*x47.24\*
 9

 80x160 / 31.49\*x63\*
 9

### LIPICA

**120 X 120 cm** 47.24"x47.24" **><** 9 mm **80x160 cm** 31.49"x63" **>|<** 9 mm Vitrified tile

Satin Matt



Lipica

 
 SIZES (cm / inches)
 THICKNESS (mm)

 120x120 / 47.24\*x47.24\*
 9

 80x160 / 31.49\*x63\*
 9

Note: For each slab, there will be multiple random faces with different graphic designs of the same genre. For best results of fixing slabs of any size / formats, across any application, please refer to the Maximus Technical Manual in this catalogue. Design images of the product are for illustrative purposes only and may differ in colour and design from the actual product. RAK Ceramics reserves the right to change the colour and the design of any product at its own discretion, without any prior notice.

SIZES (cm / inches)	THICKNESS (mm)
120x120 / 47.24"x47.24"	9
80x160 / 31.49"x63"	9

### SIGNUM



Vitrified tile Satin Matt

SIZES (cm / inches)

120x120 / 47.24"x47.24"

80x160 / 31.49"x63"

SIZES (cm / inches)

120x120 / 47.24"x47.24"

80x160 / 31.49"x63"

SIZES (cm / inches)

120x120 / 47.24"x47.24"

80x160 / 31.49"x63"

THICKNESS (mm)

9

9

THICKNESS (mm)

9

9

THICKNESS (mm)

9

9

**80x160 cm** 31.49"x63" **>|<** 9 mm **>|<** 9 mm



Arene





Glum

Note: For each slab, there will be multiple random faces with different graphic designs of the same genre. For best results of fixing slabs of any size / formats, across any application, please refer to the Maximus Technical Manual in this catalogue. Design images of the product are for illustrative purposes only and may differ in colour and design from the actual product. RAK Ceramics reserves the right to change the colour and the design of any product at its own discretion, without any prior notice.



RAK CERAMICS | MAXIMUS 2021






# U

Standing at 120x240cm in multiple choice of solid colours, Maximus mega slab Uni collection can be used to cover walls, floors, facades, furniture or as a replacement for kitchen surfaces and bathroom vanity units. UNI is a must for architect and interior design projects.

# II



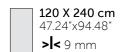






UNI

Full Body Vitrified tile Matt





SIZES	THICKNESS
(cm / inches)	(mm)
120x240 / 47.24 "x94.5"	9

SIZES (cm / inches)

120x240 / 47.24 "x94.5"

SIZES

(cm / inches)

120x240 / 47.24 "x94.5"

THICKNESS (mm)

9

THICKNESS

(mm)

9






Dark Black



Dark Grey

Note: For each slab, there will be multiple random faces with different graphic designs of the same genre. For best results of fixing slabs of any size / formats, across any application, please refer to the Maximus Technical Manual in this catalogue. Design images of the product are for illustrative purposes only and may differ in colour and design from the actual product. RAK Ceramics reserves the right to change the colour and the design of any product at its own discretion, without any prior notice.



Light Beige



Light Grey

Note: For each slab, there will be multiple random faces with different graphic designs of the same genre. For best results of fixing slabs of any size / formats, across any application, please refer to the Maximus Technical Manual in this catalogue. Design images of the product are for illustrative purposes only and may differ in colour and design from the actual product. RAK Ceramics reserves the right to change the colour and the design of any product at its own discretion, without any prior notice.

SIZES		THICKNESS
(cm / inches)		(mm)
	120x240 / 47.24 "x94.5"	9

SIZES	THICKNESS
(cm / inches)	(mm)
120x240 / 47.24 "x94.5"	9

SIZES	THICKNESS	
(cm / inches)	(mm)	
120x240 / 47.24 "x94.5"	9	

UNI

**120 X 240 cm** 47.24"x94.48" >**|<** 9 mm

Full Body Vitrified tile Matt

SIZES	THICKNESS
(cm / inches)	(mm)
120x240 / 47.24 "x94.5"	9

SIZES	THICKNESS
(cm / inches)	(mm)
120x240 / 47.24 "x94.5"	9

Super White

Note: For each slab, there will be multiple random faces with different graphic designs of the same genre. For best results of fixing slabs of any size / formats, across any application, please refer to the Maximus Technical Manual in this catalogue. Design images of the product are for illustrative purposes only and may differ in colour and design from the actual product. RAK Ceramics reserves the right to change the colour and the design of any product at its own discretion, without any prior notice.







### TECHNICAL MANUAL AND HANDLING GUIDE



# RAK

### GVT/PGVT

TEST DESCRIPTION	STANDARD TEST METHOD	STANDARD REQUIREMENTS	RAK CERAMICS SPECIFICATIO
Deviation in Length	BS EN ISO 10545 - 2	±0.3 %	±0.10 %
Deviation in Width	BS EN ISO 10545 -2	±0.3%	±0.10 %
Deviation in Thickness	BS EN ISO 10545-2	<u>+</u> 5.0 %	±4.00%
Straightness of Sides	BS EN ISO 10545 - 2	±0.3%	±0.10 %
Rectangularity (mm)	BS EN ISO 10545 -2	<u>+</u> 0.3 %	±0.10 %
Surface flatness : Center curvature	BS EN ISO 10545 -2	± 0.40 %	±0.20 %
Surface flatness : Edge curvature	BS EN ISO 10545-2	± 0.40 %	± 0.20 %
Surface flatness : Warpage	BS EN JSO 10545-2	± 0.40 %	± 0.20 %
Surface Quality	BS EN ISO 10545 -2	Min 95% free from visible defects	Min 95% free from visible defects
Water Absorption	BS EN ISO 10545 - 3	Ev <u>&lt;</u> 0.5 %	<u>&lt;</u> 0.05 %
Breaking Strength	BS EN ISO 10545 - 4	< <u>1</u> 300 N	≥1600 N
Modules Of Rupture	BS EN ISO 10545 -4	≥ 35 N/mm <sup>2</sup>	<u>&gt;</u> 38 N/mm2
Resistance to surface Abrasion for glazed tiles	BS EN ISO 10545- 7	Report abrasion class	PEI-2-4
Co Efficient Of Linear Thermal Expansion	BS EN ISO 10545- 8	Test method available	< 7x 10 <sup>6</sup> /°C
Thennal Shock Resistance	BS EN ISO I 0545 - 9	Test method available	No visible defect
Crazing Resistance	BS EN ISO 10545- 11	Required	4 Cycle Pass
Frost- Resistance	BS EN ISO 10545 - 12	Required	No visible damage
Resistance to House hold Chemicals & swimming pool Salts	BS EN ISO 10545 - 13	MinimumB	Class A No visible effect
Resistance to acids & alkalis (with exceptions of HF acid and it's compounds)	BS EN ISO 10545,- 13	Manufacturer to state classification	Class LA No visible effect
Resistance To Staining	BS EN ISO 10545- 14	Min Class-3	Min Class-3

NOTE: The Breaking Strength & MOR values shall be as per RAK INDIA (Morbi) Lab MOR testing machine results Test Performed using 90 x 90 cm cut pieces from the slab.




### SUGGESTED EQUIPMENT

Superior quality raw materials like kaolin, clay, feldspar, silica, and colouring inks are imported from Europe and other parts of the world to manufacture Maximus Mega Slabs, without compromising on its breaking strength, water absorption, dust, termite and chemical resistance.

Maximus Mega Slabs are exceptionally hard, resist thermal shock better than any material available today, are virtually non-porous and are a green product. Installation is quicker and easier because of the dimensions of the product.

Flooring, wall cladding, kitchen counter tops, vanity tops, steps and risers, and bath surrounds are all possible.



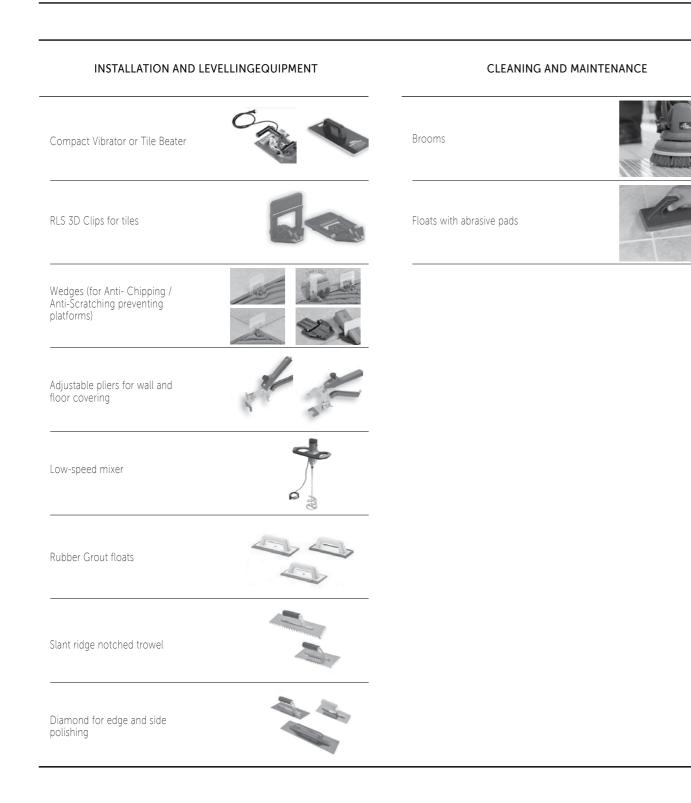




### MAXIMUS MEGA SLAB

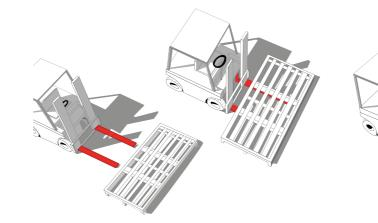
TECHNICAL MANUAL

### HANDLING, CUT-TO-PIECES AND DRILLING



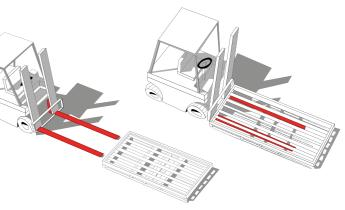
# Handling Maximus

- Maximus extra-large format slabs arrive in oversized crates, which require specific Handling equipment to prevent from tiles from the side, 112cm/ 44" long forks are recommended.
- To handle the same crate from the narrow end requires forks that are at least 213cm/ 84" long. Lifting multiple crates with longer forks may require forklifts with a greater lift capacity.
- Specialized tools and equipment are currently available for the handling, installation and cutting of large porcelain surfaces. of the tile.
- To increase rigidity and limit twisting, use a system composed of parallel and transverse guides.
- For a perfect adhesion clean the slab and the sukers with a damp spongue.
- The suckers run along the guides and adhere to the slab. Make sure that a vacuum is created between the device and the surface.
- A single guide device can be used for sizes of maximum length.
- Use four operators at a time to carry out handling operations of large size slabs.
- Lift the slab along the long side and hang it vertically to the handles of the frame.
- For the large size slab a suitably reinforced trollry is recommended. Set the guides to the trolley for carrying the slab.
- Follow the same procedure for handling the 120x240cm and all other sub-sizes, where ony two operators are sufficient.




damage occurring during forklift operation, specific fork sizes must be used. For example, to handle a crate of 135cm x 305cm

Innovative trowels with unique notch configurations can help increase the consistency of the mortar coverage on the back





### HANDLING, CUT-TO-PIECES AND DRILLING











# Cut-to-Pieces and Drilling

- RAK Ceramics recommends the use of special designed devices for handling as well as cutting and laying of big slabs.
- created between the device and the slab. Lift the slab and keep it vertically to the trolley frame.
- professional modular workbench with aluminum profiles and proper cutting tools for each type of cut.
- Score the slab from one edge to the other, being carefully maintaining the same pressure while moving.
- sides using appropriate cutting-off pliers and follow the scoring line to complete the hew.
- Smooth rough edges and sides with an appropriate diamond polishing pad.
- To drill internal cutouts from the slab, first you need to draw the guide lines. For circular cuts, use the compass device with Also, in this case finish with a diamond-polishing pad.

Handle slab with a proper and professional trolley of aluminum parallel profile with crossbars and vacuum suction cups along with a vacuum gauge. Please use double suction cups for slabs above 300cm. This could make sure that appropriate vacuum is

• Keep the slab on a stable, flat and intractable surface. For successful cutting and drilling, RAK Ceramic recommend using a

• Set the cutting unit on the tile so that the references coincide with the marked lines and lock it with the appropriate suckers.

• When the cut has been made, move the slab until the slit line sticks out a 10 to 15 cm from the workbench. Start hew from both

suction cups. For rectangular cut, drill first a 5 – 7 mm hole at the corners of the rectangle shape, using a non-percussion drill. For a better drilling always, keep the surface and drill a little bit wet. Then Follow the drilled lines using a diamond-blade angle grinder and then finish off the edges with a diamond-polishing pad. Round holes (4) must be made in wet drilling, using diamond-blades. Start engraving the surface with a 75 degrees point angle, then straighten out the drill avoiding excessive pressure on the slab.

• Manual traction devices are available, in order to make a finishing cut at 45° and thus enable special applications of the material.




### **INSTALLATION (WALL, FLOOR AND FACADE)**













### Installation

Laying "Maximus" slabs requires similar laying conditions to those required for traditional format slabs. Maximus requires the adhesive to be applied both on the setting bed and on the back of the slab.

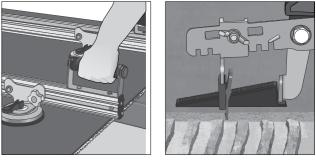
Maximus Slabs For Flooring Require The Following Conditions:

- A flat surface that is clean and free from dust, scraps and any lumps of cement
- The setting bed must be uniform and have already undergone the dry shrinkage process ٠
- Repair any cracks •
- Any uneven parts on the surface must be filled with suitable levelling compounds •

# Instruments Required

- Cement-based powder adhesive for full spread, class "C2E according to EN12004 and S1 according to EN12002 standards"
- 3x3 mm square toothed trowel and 15 mm round toothed trowel ٠
- Frame with suction cups for handling or double suction cups •
- Non-bounce plastic mallet 170x370 mm •
- Levelling system: base clip + wedge + pliers







## Bonding To The Floor

- Ensure that the surface to be covered is solid, flat and free from dust and oil/grease. ٠
- Use the adhesives described above mixed according to the specifications indicated in the technical data sheet of the chosen • adhesive.
- Spread the adhesive onto the surface to be covered with a 15 mm round toothed trowel across an area of 5/10 cm more than • the dimensions of the slab.
- With the slab in a vertical position on the handling frame, spread the adhesive onto the back of the slab with a 3x3 mm square • toothed trowel.
- Using the frame with suction cups, bring the slab into a horizontal position and lay it. •
- To guarantee uniform bonding of the slab, the special 170x370 mm non-bounce plastic mallet must be used, tapping from the middle towards the edges so as to remove any air pockets between the back of the slab, the adhesive and the surface to be tiled using the levelling system.

# Bonding To The Wall

- Ensure that the surface to be covered is solid, flat and free from dust.
- Cement-based powder adhesive for full spread, class "C2E according to EN12004 and S1 according to EN12002 standards".
- Spread the adhesive onto the surface to be covered with a 15 mm round toothed trowel across an area of 5/10 cm more than the dimensions of the slab.
- With the slab in a vertical position on the handling frame, spread the adhesive onto the back of the slab with a 3x3 mm square toothed trowel.
- Using the handling frame in a vertical position lay the slab. •
- Before releasing the slab from the handling frame, ensure that the adhesive will hold it in place. •
- To guarantee complete bonding of the slab and eliminate any air, tap from the middle towards the edges using the non-boun-• ce plastic mallet.
- Before bonding the next slab, fix the hidden mechanical hook to the wall with the relevant nails (length 27 mm) using the gas-powered nailing machine.

# Ventilated Façade

Maximus Mega Slab – Ventilated Façade Systems

A ventilated façade is a coating system on the outside of a building which leaves a ventilated chamber between the coating (façade) and the building insulation. Considered as the best solution for maximising insulation whilst reducing unwanted condensation or thermal bridge problems, ventilated façades provide excellent thermal-hygrometric solutions.

- Advantages of Ventilated Façade Systems
- •
- to clean and maintain and promotes humidity dispersal.



Energy Saving – Excellent thermal insulation, reduction in heat/cool dispersal, and less heat absorption in warm climates.

• Technical and Aesthetic Durability – Significant reduction in deterioration due to pollution, does not absorb dust or dirt, easy

• Healthier Environment – Increased comfort for users and meets all hygiene, health and environmental protection standards.



### CLEANING AND MAINTENANCE

# Grout Filling

- Use a professional and high quality grouting products.
- While stirring, pour the grout into a clean and rust free container, containing 22/26 percent by weight of clean water.
- Mix the grout with a low-speed mixer to avoid air entrapment, until a smooth paste is obtained.
- Let the mix stand for 2-3 minutes. Stir again briefly before use.
- Use the mixture within 20-25 minutes of its preparation.
- Fill the joints with a special grout float or rubber squeeze without leaving any gaps or steps. Remove any excess grout and leave for 15-30 minutes.
- Clean off the excess mixture with a hard, damp sponge, working in a diagonal direction to the joints.



# Cleaning And Maintenance

Maximus products are non porous (due to their high quality raw materials, stringent production parameters and state of the art technology), hence any dust or deposited waste cannot penetrate the surface.

For most cases only a damp cloth is sufficient for cleaning.

Regular cleaning highlights the aesthetic features of the surface and gives it exceptional shine.

For highly aggressive cleaning caused by some common food and substances follow the table below.

TYPE OF STAIN	CHEMICAL PRODUCT	EXAMPLE
Grease	Alkaline - Solvent	Detergent
Oil	Solvent	Ammonia
Ink	Oxidant - Solvent	Alcohol
Rust	Acid	Hydrolic acid
Lime	Acid	Descaling products
Cement	Acid	Hydrolic acid
Wine	Alkaline	Ammonia or Bleach
Coffee	Alkaline - Solvent	Ammonia or Bleach
Rubber	Solvent	Alcohol
Plaster	Acid	Hydrolic acid
Candle wax	Solvent	Alcohol
lodine	Oxidant	Bleach
Blood	Oxidant	Bleach
Ice cream	Alkaline	Detergent
Resins	Solvent	Alcohol
Fruit juices	Oxidant	Bleach

Disclaimer: The aim of this manual is to offer helpful suggestions about handling and maintaining Maximus mega slabs. Due to nature of sintered ceramic material, it is highly advisable to consult an expert for these purposes. RAK Ceramics cannot be held responsible for any damage resulting from using the information and suggestions contained in this technical manual.

#### **RAK PREMIUM PARTNERS - PAN INDIA**

EAST	SOUTH	NORTH	WEST
AAKRITI ASSOCIATE: Aakriti Tower, Near Sparsh Automobile, Dhamtari Road, Pachpedinaka, Raipur, Chattisgarh. Mob.: 9981536969 GOYAL STEEL: Urdana Road, Dimnapur, Raigarh, Chattisgarh. Mob.: 9826455446.	PATEL MARKETING: 8-3- 833/161, Srinagar Colony Main Road, Kamalapuri Colony, Hyderabad - 500073. Mob.: 9949614000	LAXMI MARBLE AND GRANITE : Pabhat, Near Wedlock Manor Banquet, chandigarh, Ambala Road, Zirakpur - 140603, Punjab. Mob.: 9419135094 S A TILES: 441/8, Nyay Khand 111, Near Kala Pathar, Ghaziabad - 201014, Uttar Pradesh. Mob: 9419174059	NATURAL STONE: Near Jain Mandir, Shiroli Phata, Kolhapur-416122. Mob.: 9823017421

#### **RAK OFFICIAL PARTNERS - PAN INDIA**

#### EAST

SHREE KRISHNA SUPPLY AGENCY: PLOT NO-602, Bomikhal, CuttackRoad, Bhubaneswar, Khurdha, Odisha, Pin-751010 Mob: 0437011341 DURGA ENTERPRISES: 3 & 4 ,Om Complex S.P.Verma Road ,Patna Bihar-800 001 Mob: 9431018896 GRIH VATIKA: Janpul Chowk, Station Road, Motihari Bihar -845401 Mob: 9430233139 BHARAT CONSTRUCTION SALES & SERVICE: Shivmandir Chowk, Avantivihar, Raipur, Chattisgarh. Mob.: 9669755555. CERAMIC CITY: AA,N.H.31, Opp. P.W.D Guest House, Near Power House Chock, Begusarai, Bihar-851101. Mob.:9835272311/9955986466. RADHA MARBLE & GRANITE PVT. LTD.: 13/2/1, Umesh Chandra Chatterjee Lane, (Near Ladona Restaurant) Kona Express, Belepole crossing, Howrah-711 104, Mob.:9433030719, TILE BAZAAR: Shop no 1, 1st floor, Maharaia Plaza, Near Fruit Market, Devpuri, Raipur, Chattisgarh. Mob.:8878888777. VIP BUILDING MALL: Hardiya More, Siwan, Bihar-842226. Mob.: 8853316878/9006680450.

#### NORTH

TRIKUTA AGENCIES: OPP.BSFH.Q (DOUBLE IRON BRIDGE),AKHNOOR ROAD, PALOURA, JAMMU. (M): 9419181700, 9419109960TARA SANITARY WARES AND TILES: Goodwill Tower, Near Plamood Bridge, Pattom, Trivandrum- 695004, kerala NIRMAL ENTERPRISE: Main Bazar, Bishnah, Jammu - 181132 Jammu And Kashmir Mob: 9419123515 AARTI HARDWARE: Shaheedi Road, Kishtwar, kishtwar - 182204, Jammu And Kashmir Mob. 9419110024 JHAND MARBLE: Gt Rd Manawala Amritsar - 143109 Puniab Mob. 8800933305 DURGA HARDWARE STORE: Chandan Vihar, Behind - JDA Flats, Muthi , Jammu. Pin Code:-181025 Mob: 9797424063, 9682675115 MALHOTRA BUILDING MATERIAL: Camp Road, Near jain Mandir, Talab Tillo, -180001 JAMMU Mob: 9419191008 A P ASSOCIATES: National Highway, Samba-184121 Mob: 9419135094 A A ASSOCIATES: Kharote Morh, Opp Heritage Resort, Kathua PRAKASH TRADING COMPANY: Naushera road, khichian, Hoshiarpur -144211, Punjab. Mob: 9814006858 Vaishnav Marble: H No 97-A, Anand Avenue, Nr Rattan Singh, punjab, Amritsar Mob: 9417341623 OM PRAKASH KRISHAN LAAL: Opp. St. Joseph Health Centre Jourian Raod, Akhnoor. Pin Code :- 181201 M01924-252424. 9419100191, 9419100175, 9086700175 MAHAJAN CEMENT: Ward No 5, Main Road, Jourian, Jammu - 181202, Jammu And Kashmir. Mob: 9810877107 LAXMI MARBLE AND GRANITE: BEHARI JI CEMENT: Kapoor & Co., Ghanta Ghar Station Road, Near Telephone Exchange, Shahjehanpur, Uttar Pradesh-242001. Mob.:9415286833, 9793007400. FAB TILE AND MARBLE: Kalka Chandiagarh Road, Opp-Honda Activa Showroom, Pinjore, Panchkula, Haryana-133302. Mob.:9896224723. GR TRADERS: Opp Pwd Rest House. Btm Rd. Bhiwani, Haryana-127021. Mob.:7015450422, 9416473201. GALAXY INDIA: 90 feet, Pandach, Ganderbal, Srinagar, Jammu & Kashmir-190077. Mob.: 9018284111. GAURAV TRADERS: 340-Umapuri Colony, Sonauli Road, Infront of D.R Chemical, Gorakhpur-273015 (U.P) Mob.:9919863999. JAIN BUILDER: Extn Greater Kailash, Marble Market, Jammu-180011. Mob.:9419190059. KAMLA SALES AGENCY: Jal Nigam Road, Krishnapuri, Rauza, Gazipur, U.P-233001. Mob.:9415281225. KAVITA DREAM HOMES PRIVATE LIMITED: N-13/208, 52-A Brij Enclave Sunderpur Varanasi- 221005 Mob 9415994000, LONE HARDWARE: K. P. Road, Near Womens, College, Anantnag, Jammu & Kashmir-192101. Mob.:9419412804. MAHESHWARI MARBLE INDUSTRIES: Royal Park, Mudaila Road, Manduadih, Varanasi-221103. Mob.:9554953939. PLY & TILE: LGF, Rohit Tower CP-1, Haniman Chauraha, Viraj Khand, Gomti Nagar, Lucknow-226020. Mob.:94150890900. S R ENTERPRISES: 562/563, Hind nagar, Transport nagar, Kanpur Road, Lucknow-226012 (U.P) Mob.: 9956376378. SUMAN ENTERPRISES: Taramandal Tiraha, Deoria Bypass, Near Amar Ujala Office, Gorakhpur, Pin-273001. Mob.:8423737751. THE RAJASTHAN GRANITE & MARBLE: Chanapora, Bye-Pass, Srinagar, Jammu & Kashmir-190014. Mob.:9622100044. VIKAS MARBLE: Batala Road, Qadian, Gurudaspur, Punjab-143516. Mob.:9876094516. ANSH TRADERS: Block Road, Opposite Prateek Medical Center (Dr.Usha Singh), Gandhi Nagar, Basti-272001,(U.P). Mob.:9839046901.

#### SOUTH

Home Stone: 22/684, Thazhe Chelari, Malappuram - 676317 Kerala Mob: 7025757575 TARA SANITARY WARES AND TILES: Thiruvananthapuram-4 Mob:9447055212 BENOY MARBLES & GRANITES: TC-3 /323, Ambala Nagar, Kowdiar, P. O., Thiruvananthapuram, Kerala-695005. Mob.:8589876060 COCHIN SANIWARES: Pakalomattom, Kuravilangad. Mob.:9447661224. GLIDER SOLUTIONS: #16/B, C K Commercials, Kommaghatta, Main Road, Near Robin Theatre, Kengeri Satillite Town, Bangalore-560060. Mob : 9845275403,9980062696. KSR CERAMICS: #1, T C Palya main Road, Ramurthynagar Extn, Akshyanagar, Bangalore - 560016. Mob.: 9663501122 Tel: 080 28493323. MARUTHI CERAMICS: # 311, 10th main, 100feet Road, HRBR Layout, Banaswadi, Bangalore-560043. Mob.: 9900211350. MANI CORPORATION: S F No. 50/7-C , Old Palpannai, Chennai By-Pass Road (Near Hyundai Car Showroom), Trichy- 620010. Mob: 9842254512. PAN MARKETING: Pandarakalam Buildings, M C Road, Kumaranalloor, Kottayam, Kerala-686016. Mob.:9895227603, 9633009900. SS TILES: SS TILES, NH-16, Morumpudi Junction, Rajamundhry-533103. Mob.: 9866616222/9394199099. YASHAS CERAMICS: PR Square, #2228, Singasandra, Opposite Elevated Highway, Piller No.93, Hosur Main Road, Bangalore-560068. Mob.:9448358765 | Tel :080 -43726569. Lakshmi Ceramics: No- 21, 22 , Cowley Brown Road, R.S.Puram, Coimbatore 641 002. Tel :0422 - 4959625

#### WEST

CERAMIC WORLD: Shop No1, near D-Mart, behind Bharat Petrol Pump, Ambegaon, Pune 411046 Mob.: 9921000001. HADI ENTERPRISES: 9, Turning Point, Opp Dada Saheb Jain Derasar, Kalanala, Bhavnagar. Mob.: 9825206991. NATURAL STONE Shelke Tower, Behind Big Bazar, Kolhapur-416008. Mob.: 7276006514. RAJ SALES CORPORATION: Chandal Layout, Ghat Rd, Wadi, Nagpur-440030. Mob.: 9823078388 SIDHARTH UDYOG: F-64, Riico Industrial Area, Near Rajasthan Patrika, Sikar, Rajasthan-332001. Mob.: 9414039013

#### **RAK OFFICES AND FLAGSHIP SHOWROOMS**

#### FAST

#### BHUBANESWAR

Plot no-1127/3015, 1st Floor, Lane-2, Govind Prasad, Unit-32, Jayadurga Nagar, Bomikhal, Bhubaneswar-751006, (INDIA). Mob.: 9238000120, 9238010071

#### KOI KATA

11A/1D, East Topsia Road, Garg House, 3rd Floor, Opp. Fleming Hospital, Kolkata-700046, WB, (INDIA). Tel. +91-33-46020541

#### NORTH

CHANDIGARH SCO 9A, 1st Floor, Madhya Marg, Sector 7C, Chandigarh-160019, (INDIA). Tel: 0172- 4026052

#### GURUGRAM SCO-310, SECTOR-29, HUDA CITY CENTRE, GURUGRAM - 122001 Mob.: 8745009998

#### SOUTH

BANGALORE #116, Unit no 108, 1st floor, Pride Hulkul, Opposite to Passport Office, Lalbagh Road, Bangalore-560027. Tel: 080 41710394

#### CHENNAL

Amient House, New No.7 Old No 3- A First Floor, Kodambakkam High Road, Nungambakkam, Chennai-600034, (INDIA). Tel: 044 48545434

#### COCHIN Highway Heights, 2nd & 3rd Floor, National Highway Bypass, Thammanam, Kochi-682032, (INDIA). Tel: 0484-2985535, Mob.: 9288955281

SAMALKOT P.B. NO. 11, IDA Peddapuram, ADB Road, Samalkot East, Godavari District, AP- 533440, (INDIA). Tel: 91 884 2329344

#### WEST

### AHMEDABAD

INDORE Office No. 101 / 102, Satguru Parinay, Plot No. 5, P.U – 3, Scheme no.54, Opp C 21 Mall, AB Road, Indore, M.P – 452010, (INDIA). Tel: 0731-4970003

#### MUMBAI: SANTACRUZ Dheeraj Heritage, 19, 1st Floor, Junction of Milan Subway, S. V. Road, Santacruz (W), Mumbai - 400054, (INDIA). Tel · 022-26605 938/937

MUMBAI: MALAD Carnival House, 1st Floor, Vasant Valley, AK Vaidya Marg, MHB Colony, Dindoshi, Malad East Opposite Oberoi mall, Mumbai, Maharashtra 400097

#### MORBI 1st Floor, Dhanraj Chambers, Near Kuber Talkies, Morbi-2 Dist. - Rajkot, Gujarat - 363642, (INDIA). Tele/fax. No. 02822-243110

PUNE Shop No. 12, 13 & 14, Vega Center, Near Income Tax Office, Shankarseth Road, Pune - 411037, (INDIA). Tel: 020-4122-0634

#### Toll Free: 1800 102 5829

102-103, Shilp Aaron, Sindhu Bhavan Road, Nr-Pakwan Cross Road, Ahmedabad -380054, Gujarat, (INDIA). Tel: 079-29705205